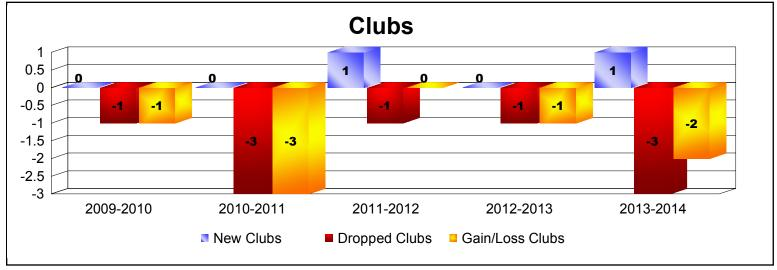
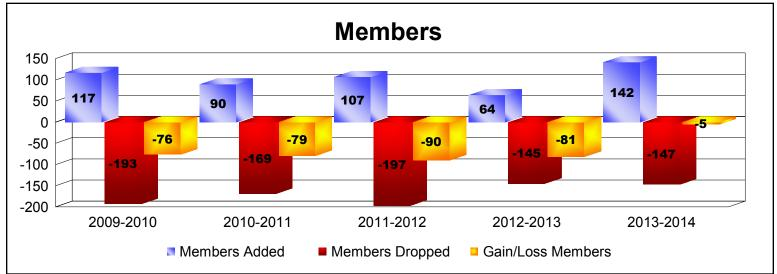
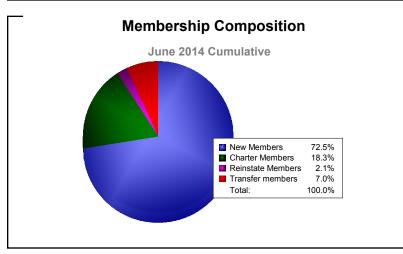
District 12 N

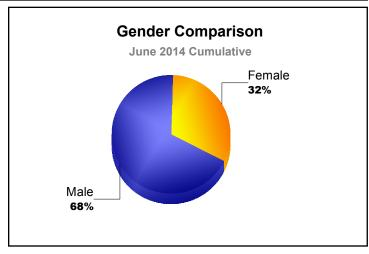
As of June 2014 Cumulative

Year	New Clubs	Dropped Clubs	Gain/ Loss Clubs	New Members	Charter Members	Reinstate Members	Transfer Members	Total Member Added	Total Members Dropped	Gain/ Loss Members
2009-2010	0	-1	-1	102	0	5	10	117	-193	-76
2010-2011	0	-3	-3	80	0	6	4	90	-169	-79
2011-2012	1	-1	0	79	20	5	3	107	-197	-90
2012-2013	0	-1	-1	56	0	4	4	64	-145	-81
2013-2014	1	-3	-2	103	26	3	10	142	-147	-5
Average	0	-2	-1	84	9	5	6	104	-170	-66









MBR0065 Page 1 of 1 9/2/2014 12:32:04PM